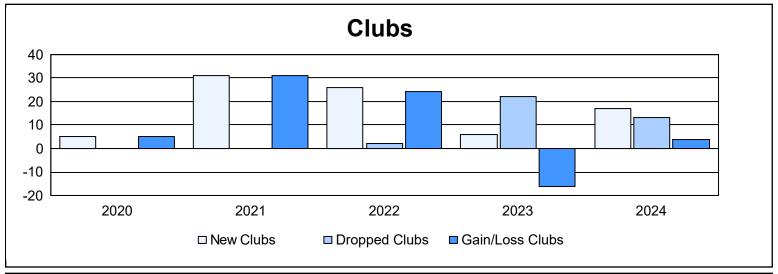
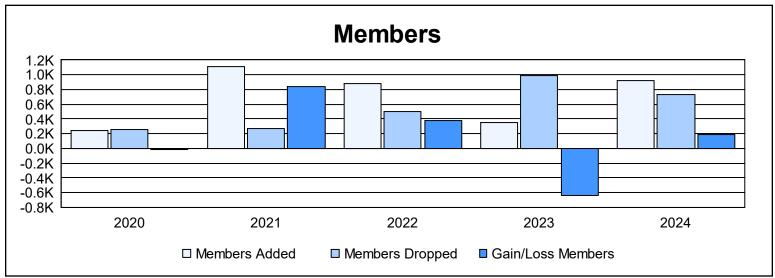
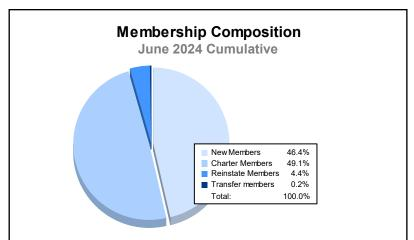
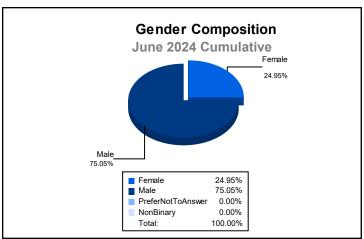
District 325 N As of June 2024 Cumulative

Year	New Clubs	Dropped Clubs	Gain/ Loss Clubs	New Members	Charter Members	Reinstate Members	Transfer Members	Total Member Added	Total Members Dropped	Gain/ Loss Members
2019-2020	5	0	5	102	122	12	2	238	252	-14
2020-2021	31	0	31	383	718	6	2	1,109	265	844
2021-2022	26	2	24	324	554	8	1	887	502	385
2022-2023	6	22	-16	150	175	19	5	349	984	-635
2023-2024	17	13	4	426	451	40	2	919	731	188
Average	17	7	10	277	404	17	2	700	547	154









MBR0065 Page 2 of 2 8/14/2024 5:25:15PM